Industrial Plan 2021 – 2023 update and preliminary 2020 results *February 4th, 2021*



Agenda

Preliminary 2020 results and 2021 guidance

Industrial Plan 2021-2023 update

3









Preliminary 2020 Results and 2021 Guidance

Aalborg plant, Denmark





Preliminary 2020 results highlights

EUR million

1400 1,211.8 1,224.8 1200 1000 800 600 400 263.8 263.7 200 0 2019 2020 Revenue EBITDA

EUR million 300 250 200 150 100 50 0 31/12/2019 30/09/2020 31/12/2020

Net financial position

rholdina

I TAGIRONE GROUI

- Revenues increased by 1.1% to 1,224.8 M€ mainly due to positive performance in Turkey and Egypt
 - Cement volumes sold were up by 13% thanks to a +39% increase in clinker and cement volumes in Turkey
 - EBITDA unchanged at 263.8 M€ including a 0.6 M€ net one-off positive impact (-6.1 M€ from settlement of previous transactions, equipment disposals and legal charges, +6.7 M€ of land revaluation). Recurring EBITDA +2.2% yoy, taking into account 6.4 M€ of land revaluation in 2019
 - Higher EBITDA in Nordic & Baltic, Turkey, Egypt and China
 - Lower EBITDA in Belgium, USA and Malaysia
 - Progressive improvement in Turkey and stabilization of the Turkish Lira

Net Financial Position reached 122.2 M€

 In the last twelve months the NFP declined by 117.4 M€ and by 118.8 M€ excluding IFRS 16 impact. This figure includes around €10m one-offs due to share buyback and 2016 Cementir Italia anti-trust fine



Covid-19 impact in 2020

Pandemic impact on EBITDA of around 20 M€

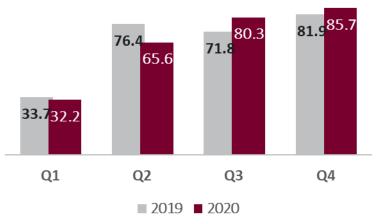
Management actions to preserve profitability and cash

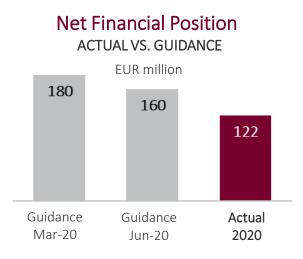
- Priority to health and safety (social distancing, turnover, smart working)
- ✓ Focus on **cash preservation**, particularly on:
 - Trade Receivables
 - Inventory levels
 - Cash collection flows
 - Available Cash
 - Sales volumes and customer orders
- ✓ Extraordinary cost containment and Capex deferral measures

118.8 M€ (including IFRS 16) yearly cash generation was better than forecast

Quarterly EBITDA ⁽¹⁾ 2020 VS. 2019

EUR million







 (1) Non recurring figures included in quarterly EBITDA: 2019: Q4 +6.4 M€ (land revaluation in Turkey)
 2020: Q1 -2.5 M€ (settlement past transaction), Q2 -3.1 M€ (disposal of fixed equipment), Q4 +6.2 M€ (+6.7 of land revaluation in Turkey, -0.5 M€ of legal fees)
 5



Financial Highligths and Sales volumes

Resilient business model in a difficult macro context, with recurring EBITDA up 2.2%

(EUR million)	2020	2019	Change %
REVENUE FROM SALES AND SERVICES	1,224.8	1,211.8	1.1%
EBITDA	263.7	263.8	(0.0%)
EBITDA Margin %	21.5%	21.8%	
EBIT	157.2	151.7	3.6%
EBIT Margin %	12.8%	12.5%	

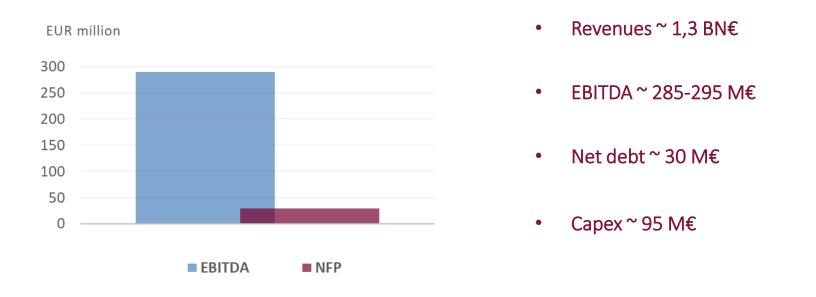
Cement double-digit volume increase, driven by Turkey

Sales volumes (thousands)	2020	2019	Change %
Grey and white cement (metric tons)	10,712	9,489	12.9%
Ready-mixed concrete (m ³)	4,435	4,116	7.8%
Aggregates (metric tons)	9,531	9,710	(1.8%)





2021 Full Year Guidance – better cash generation



This forward-looking indication does not include new outbreaks of the Covid-19 pandemic in the coming months. The foregoing exclusively reflects the point of view of the company's management, and does not represent a guarantee, a promise, an operational suggestion or even just an investment advice.





 \leftarrow



Industrial Plan 2021-2023 update

Trakya plant, Turkey





Cementir Strategy: main priorities unchanged

- ✓ Strengthen white cement global leadership, focusing on high-added value solutions and special cements (Futurecem[™])
- ✓ Improve profitability and operating efficiency
- ✓ Pursue product and geographic diversification
- ✓ Leverage on unique vertically integrated platforms in the Nordics, Belgium and Turkey

	Sustainability	Innovation	Competitiveness	Growth and Positioning
•	107 M€ (10% of mkt cap) green investments over the 2021-2023 Industrial Plan Increased use of alternative fuels and raw materials Push on district heating, waste heat recovery Full production of Futurecem [™]	 Leverage high-added value solutions and special cements (Futurecem[™]) Develop new value-added products through InWhite Solution[™] platform 	 Digitalization to drive efficiencies and process improvements Focus on operational excellence Lean manufacturing, logistics and maintenance the three focus areas 	 Strengthen white cement global leadership Improve local industrial and competitve footprint Further develop the trading business Seek M&A opportunities in core businesses



 \leq

Key industrial initiatives

Nordic and Baltic

- Infrastructure and commercial projects to underpin volume growth
- Natural gas pipeline and multi-burner for white kilns in 2022

Belgium

• Increase aggregates production capacity and improve RMC footprint

Turkey

- Improve RMC competitive position with new plants opening
- New aggregate business in Izmir

Malaysia

Increase commercial presence in Australia

China

• 10% increase in clinker production capacity





Our Sustainability journey since 2019

- 2019 New Organizational set-up and Sustainability Governance in order to move from simple mandatory reporting to voluntary disclosure on sustainability topics
 - Established Sustainability Committee
 - CO₂ emissions reduction targets to 2030, with yearly reduction targets included in Industrial Plan
- Definition of a CO₂ emissions reduction targets roadmap with a detailed action plan

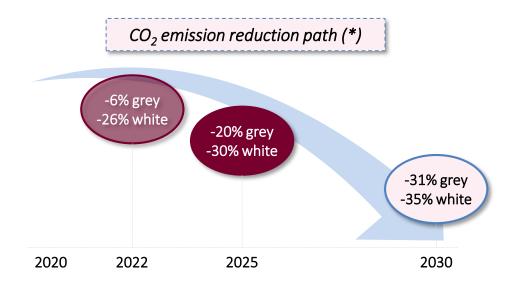


Upgraded to "B" rating from "F" by Carbon Disclosure Project





Target of \sim 30% CO₂ reduction by 2030



- Group roadmap and investments are defined to reach a CO₂ reduction target for grey cement below 500kg/t
- Taxonomy Regulation does not apply to white cement
- EU ETS IV to be released by Q2 2021

	Greyo	Grey cement		White cement	
	2019	2030	2019	2030	
Use of alternative fuels in %	31%	77%	4%	6%	
Clinker ratio	82%	68%	84%	80%	
CO2 emission (kg CO2/ton cement)	696	<500	926	808	

(*) Reduction target per ton of cement vs. 1990 baseline

entirholding

AI TAGIRONE GROUI

Focus Areas

Low carbon cements

- Product offering enhancement through FUTURECEM™ technology in both white and grey cement
- Leverage on cementitious materials such as GBFS, fly ash and limestone

Process Efficiency + Alternative materials

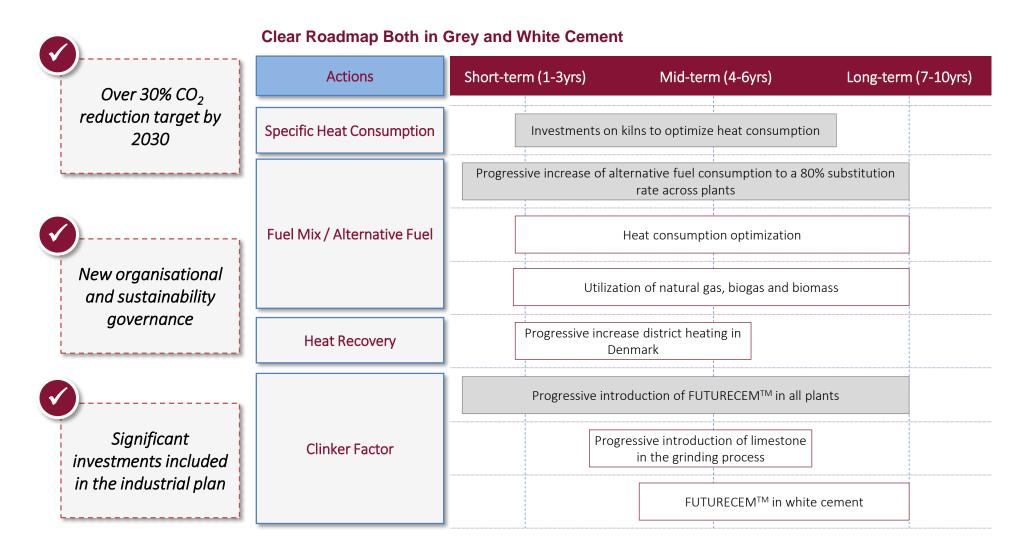
- Heat Recovery implementation
- Increase alternative fuels over 70% (grey cement)
- Utilization of natural gas in some countries (Egypt, US)
- Specific heat consumption reduction

Sustainability Capex

- Windmills in Denmark
- FUTURECEM[™] production
- Calcination plant
- District Heating in Aalborg
- Kiln upgrade in Belgium
- Natural gas/biogas usage in Aalborg, Denmark



Main initiatives to achieve CO₂ reduction targets





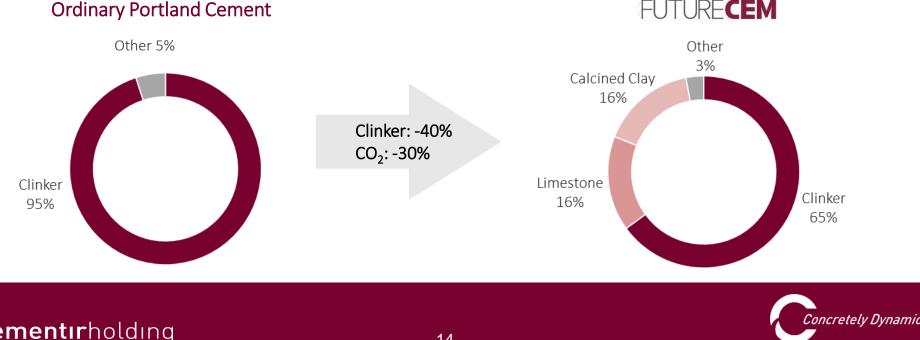


Product innovation: Futurecem[™]



AI TAGIRONE GROUI

- **Proprietary technology** patented worldwide enabling 40% clinker replacement ٠
- Lower clinker content allows a 30% CO₂ reduction
- Allows to produce a greener and more sustainable concrete ٠
- Also used as binder in InWhite Solution[™] and as mineral addition for concrete ٠
- Commercialization started in January 2021
- Fully acknowledged as solution for clinker ratio reduction in the roadmap for "Low Carbon transition in the cement industry" International Energy Agency - 2018



FUTURFCEM

Product innovation: high-value solutions



A platform to develop value added products



- High-performance premix for thin concrete product production
- High aesthetic, mechanical and durability performance – wet-cast casting method – semi-structural or structural



- High-performance ready-to-use mortar for sophisticated aesthetics
- Used for glass fibre concrete or glass reinforced concrete (GRC)
- Primary focus is surface detail and finishing



- Ready-to-use mortar obtained by combining FUTURECEM[™] and white cement
- (+) performance (-) CO₂ emissions
- Solution for **3D printing**

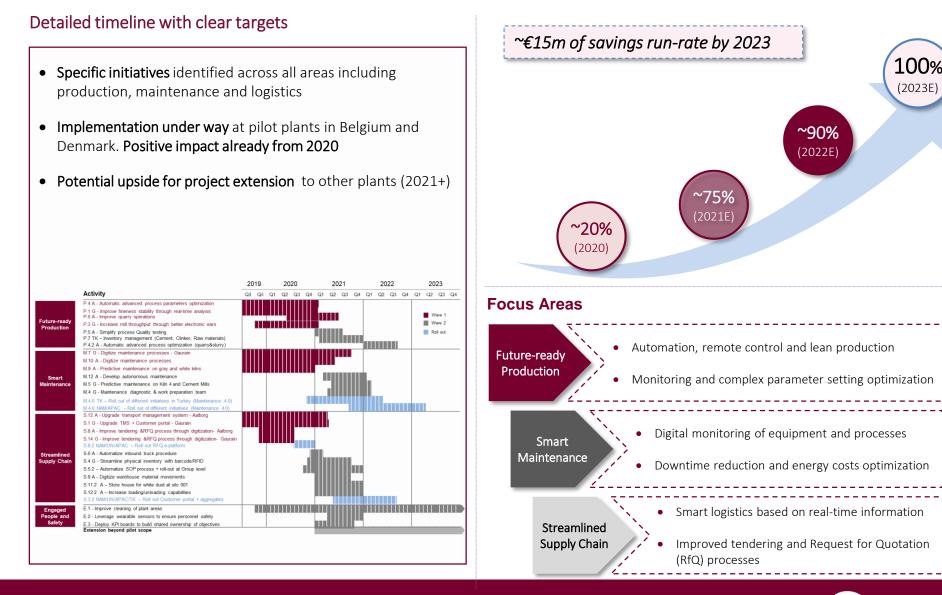




Digitalization is another driver of our results

mentırholdıng

CALTAGIRONE GROUP





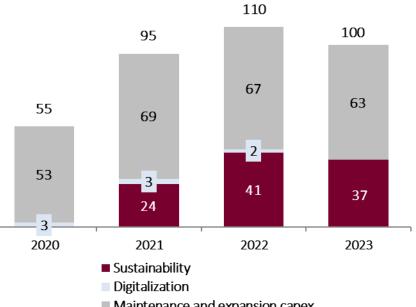
-

2021-23 Investment plan highlights

- Green investments of 107 M€ to yield ~30 M€ ٠ annual cost savings from 2023
- Improve profitability and operational efficiency ٠ with product innovation, digitalisation of industrial processes
- Main initiatives: ٠
 - Kiln upgrade in Gaurain (BE)
 - District Heating in Aalborg (DK)
 - FUTURECEM[™] for calcining plant and grinding ____
 - Windmills in Denmark (8.4 MW of installed capacity)
 - Natural gas line in Aalborg ____

107 M of green investments

cumulative Capex over 2021-2023



Maintenance and expansion capex



 \leftarrow

Financial targets for 2023

cementırholdıng

CALTAGIRONE GROUP

EUR million	2020	2023	
Sales	1,225	~ 1,470	 4% CAGR in volumes of grey and white cement in all main geographical areas; prices in line with relevant markets and price increase in Turkey 12% aggregates volumes⁽¹⁾ CAGR in 2020-23; 6% CAGR in RMC
EBITDA	264	~ 340	 Fuels and electricity increase ahead of inflation in constant currency 30 M€ contribution from green investments Progressive business turnaround in Turkey Free CO₂ allowances until the end of 2021. Around 600,000 tons CO₂ yearly emissions, to be purchased at around €30/t, fully covered by price increases
EBITDA Margin	21.5%	23%	Efficiency increase thanks to digitalization, sustainability Capex and cost control
Avg. Yearly Capex	55	66	 Optimization of investments on plant efficiency, Repair & Maintenance, Environmental and Safety Capex/Sales ratio between 4-6%
3 years cumulative Green Capex	2.5	107	Cumulative Green investment (Sustainability and digitalization): district heating, heat recovery, alternative fuels, FUTURECEM TM
Net (Debt)/Cash	-122	~ 250 Net Cash	➤ Cumulative ~ 370M€ Free cash flow generation, thanks also to strict working capital controls

(1) Aggregate volumes include the new aggregate business in Turkey worth ~ 3.6 Mt per annum



Comparison with previous Industrial Plan

Acceleration in Sales and EBITDA growth vs previous plan driven by self help and green investments

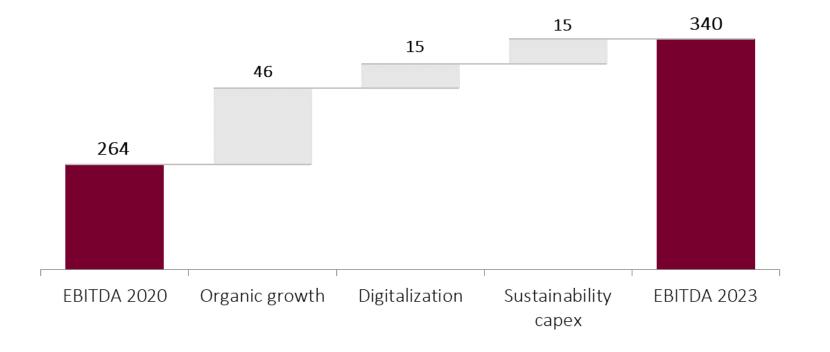
	2021-2023 Industrial Plan update				2022 Industria ased on 13 Nov. 2	
EUR million	2020	Target 2023	CAGR 2020-2023	2019	Target 2022	CAGR 2019-2022
Sales	1,225	~ 1,470	6.3%	1,212	1,300-1,350	3.0%
EBITDA	264	340	8.8%	264	> 300	4.4%
EBITDA margin (%)	21.5%	23%		21.8%	23%	
Avg. Yearly Capex	55	66		64	70	
3 years cumulative Green Capex		107		-	100	
Net financial (debt) cash	-122.2	Net cash ~250		-240	Net cash	

C cementirholding



Growth drivers of EBITDA vs. 2020

- ✓ Strong contribution expected from Turkey where trading outlook is brightening
- ✓ Positive trend in volumes, prices and cost containment underpin 8.8% EBITDA CAGR
- ✓ € 30m contribution from sustainability and digitalization from 2023





Disclaimer and Other information

•This presentation has been prepared by and is the sole responsibility of Cementir Holding N.V. (the "Company") for the sole purpose described herein. In no case may it or any other statement (oral or otherwise) made at any time in connection herewith be interpreted as an offer or invitation to sell or purchase any security issued by the Company or its subsidiaries, nor shall it or any part of it nor the fact of its distribution form the basis of, or be relied on in connection with, any contract or investment decision in relation thereto. This presentation is not for distribution in, nor does it constitute an offer of securities for sale in Canada, Australia, Japan or in any jurisdiction where such distribution or offer is unlawful. Neither the presentation nor any copy of it may be taken or transmitted into the United States of America, its territories or possessions, or distributed, directly or indirectly, in the United States of America, its territories or possessions or to any U.S. person as defined in Regulation S under the US Securities Act 1933 as amended.

•The content of this document has a merely informative and provisional nature and is not to be construed as providing investment advice. The statements contained herein have not been independently verified. No representation or warranty, either express or implied, is made as to, and no reliance should be placed on, the fairness, accuracy, completeness, correctness or reliability of the information contained herein. Neither the Company nor any of its representatives shall accept any liability whatsoever (whether in negligence or otherwise) arising in any way in relation to such information or in relation to any loss arising from its use or otherwise arising in connection with this presentation. The Company is under no obligation to update or keep current the information contained in this presentation and any opinions expressed herein are subject to change without notice. This document is strictly confidential to the recipient and may not be reproduced or redistributed, in whole or in part, or otherwise disseminated, directly or indirectly, to any other person.

•The information contained herein and other material discussed at the presentation may include forwardlooking statements that are not historical facts, including statements about the Company's beliefs and current expectations. These statements are based on current plans, estimates and projections, and projects that the Company currently believes are reasonable but could prove to be wrong. However, forwardlooking statements involve inherent risks and uncertainties. We caution you that a number of factors could cause the Company's actual results to differ materially from those contained or implied in any forwardlooking statement. Such factors include but are not limited to: trends in company's business, its ability to implement cost-cutting plans, changes in the regulatory environment, its ability to successfully diversify and the expected level of future capital expenditures. Therefore, you should not place undue reliance on such forward-looking statements. Past performance of the Company cannot be relied on as a guide to future performance. No representation is made that any of the statements or forecasts will come to pass or that any forecast results will be achieved.

•By attending this presentation or otherwise accessing these materials, you agree to be bound by the foregoing limitations.

Investor Relations:

Phone +39 06 32493305

Email invrel@cementirholding.it

Web Address:

www.cementirholding.com

2021 Financial Calendar:

9 March	Full year 2020 Results
21 April	AGM
13 May	First Quarter Results
28 July	First Half Results
11 November	Nine Months Results

Stock listing information:

Milan Stock Exchange

Ticker: CEMI.IM (Reuters)

Ticker: CEM.IM (Bloomberg)

Registered Office:

Zuidplein 36 1077 XV – Amsterdam, The Netherlands



 \leftarrow